Position / Dimension	3 Thru 40
A	No. of Positions X 1.25+5.7
B	No. of Positions X 1.25+1.57
C	No. of Positions X 1.25−1.25
D	No. of Positions X 1.25−1.25 (A7)

(A7)

REV.	SPECIFICATION	ECN NO.	APPD.
A7	增加P.C.B板尺寸及電氣特性	06/08'05	

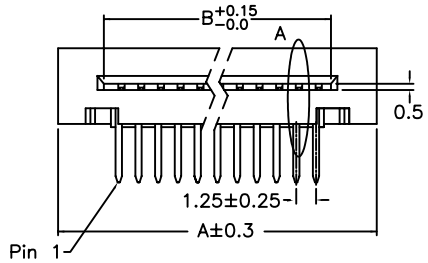

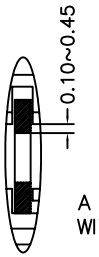

A VIEW
WITHOUT COVER

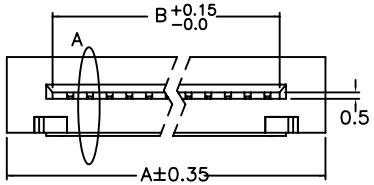

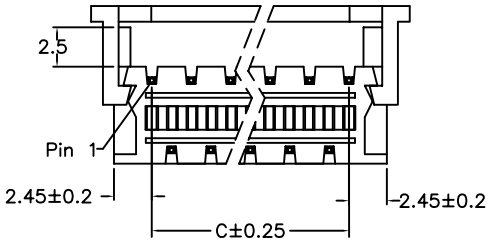

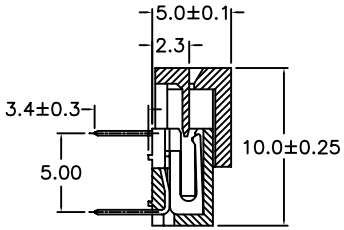

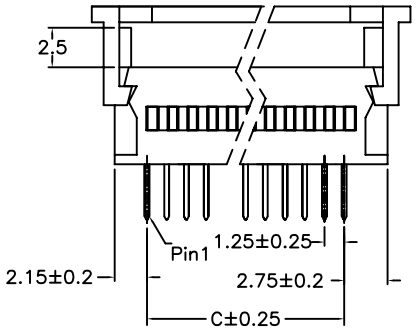

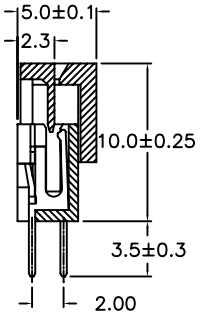

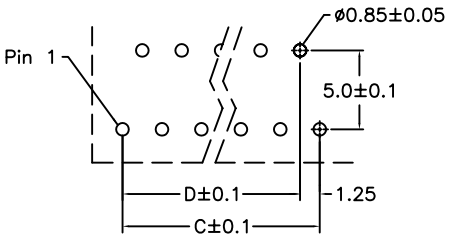

P.C. Board Layout
(Top View)

2533−**TR

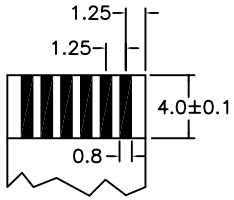

FFC/FPC Dimension
Thickness 0.3±0.05mm

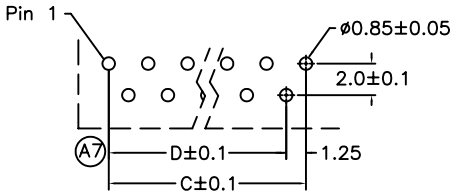

P.C. Board Layout
(Top View)

2533−**TS

Material:
Housing: 30% Glass filled PBT UL94V−0.
Contacts: Phosphor Bronze.
Plating: Tin plated.

Electrical Characteristics:
Current Rating: 1 AMP.
Insulator Resistance: 5000MΩmin. at DC 500V.
Contact Resistance: 20mΩmax. at DC 100mA.
Operating Temperature: −55°C~+105°C.

Tolerances	Drawn No.	2533D02001	Title: 2533 Series FFC/FPC Connector 1.25mm(0.049") ZIF Type	OUPIIN ELECTRONIC(KUNSHAN) CO., LTD.
x = ±0.5	Projection			P/N: 2533−**TXU
.x = ±0.25	Unit mm	Scale 1:1		SHEET 1/1 Ver.No. A8
.xx = ±0.13	Drawn By	Amy09/19'05		